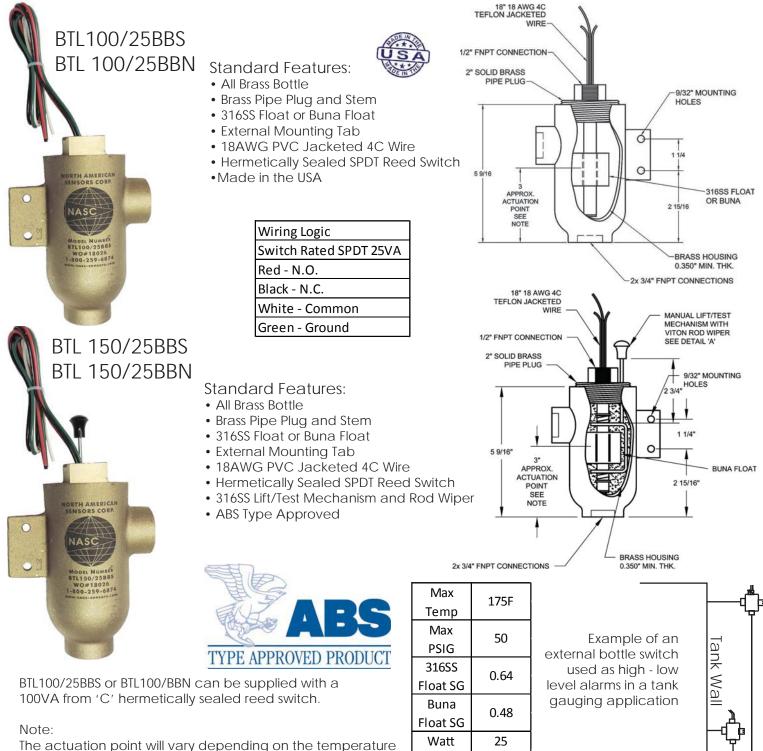


Bottle Switches (External Mount Level Switches)

BTL Series

NASC's line of brass bottle switches are designed to be installed externally to ship tanks and industrial tanks. It may also be bolted to an adjoining structure. Custom configurations are available upon request. Specifications regarding this model may change without notice.



The actuation point will vary depending on the temperature and the specific gravity of the individual liquid be detected.

Rating*

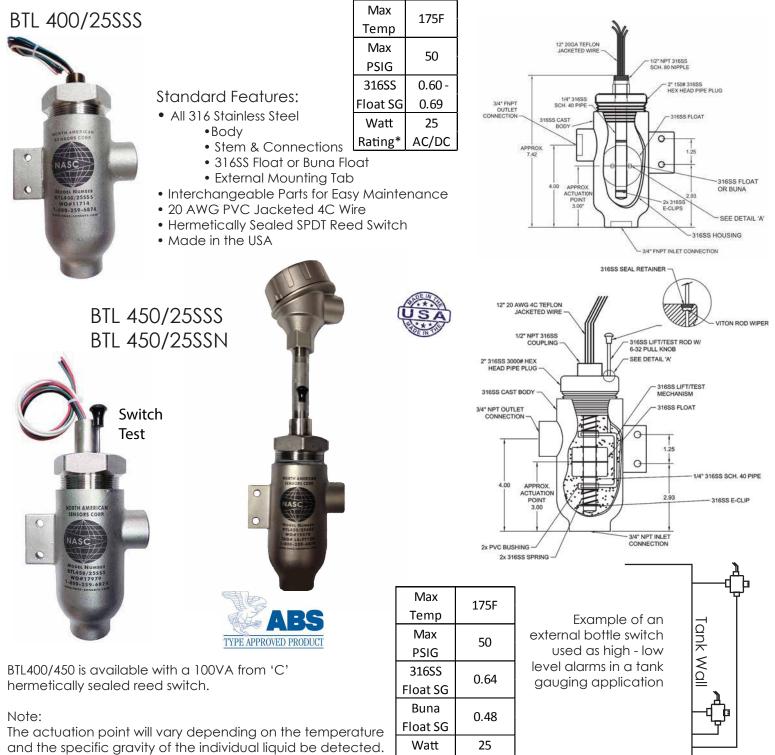
AC/DC



Bottle Switches (External Mount Level Switches)

NASC's line of stainless steel bottle switches are designed to be installed externally to ship tanks and industrial tanks. It may also be bolted to an adjoining structure. Custom configurations are available upon request. Specifications regarding this model may change without notice.

BTL Series



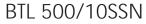
Rating*


AC/DC



Bottle Switches (External Mount Level Switches)

Nasc's line of stainless steel bottle switches are designed to be installed external to marine and industrial tanks to provide a level alarm. It may also be bolted to an adjoining structure for remote mounting. Custom configurations are available upon request. Specifications regarding this model may change without notice.





BTL Series

Example of a low and high level alarm on a level gauge.

Max	175F
Тетр	1751
Max	50
PSIG	50
*Buna	0.45
Float SG	0.45
Watt	25
Rating*	AC/DC

*Stainless steel float available. BTL500/SSS

23400 HWY 435 • Abita Springs, LA 70420 • Ph: (800) 259-6874 • Fax: (985) 893-0807 • sales@mepinc.com • www.northamericansensors.com